# **OMNI-404**



ANTENNAS | OMNI-404 SERIES

# OMNI-DIRECTIONAL MARINE AND COASTAL LTE/5G ANTENNA

698 - 3800 MHz: 2 dBi







2 dBi

IoT & M2M



Increase



Omni-

Directional

Fire Resistant



4G LTE

IP 68









5G Ready











Marine quality, low profile, omni directional antenna

Suitable for 5G deployments up to 3800 MHz

-40°C to +80°C

- Robust and all-weather proof for harsh conditions at sea
- Easy mounting with feed through a standard 1-inch marine adapter bracket which is included
- Various marine grade stainless steel mounting brackets available optionally
- UV and saltwater protected against tempestuous weather conditions
- Protected against water and dust ingress, IP68

#### **Product Overview**

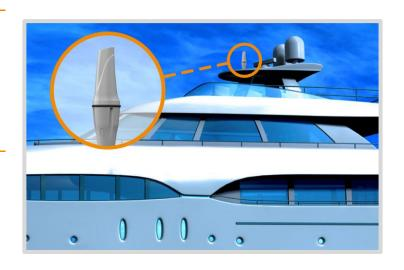
The OMNI-404 is a wide band LTE/5G antenna with a smaller profile radome which is specifically designed for adverse marine & coastal environments. This antenna covers all contemporary LTE operating frequencies, from 698 to 3800 MHz, with excellently balanced gain across all frequencies, enhancing LTE performance features, such a multi carrier aggregation (CA). This antenna is also suitable on all 5G networks up to 3800 MHz. The antenna is designed for superior pattern control over the entire frequency range, making the OMNI-404 an exceptional omni-directional antenna for its size and application. Poynting Antennas achieves this through a new antenna design using multiple dipoles and a unique (patented) feed network. A standard 1-inch (14 TPI) marine mount connector is used for simplified installation to most standard marine attachments.

#### **Features**

- Medium gain omni-directional antenna
- The antenna is purpose-built for marine and coastal applications
- Fits directly to standard 1-inch (14 TPI) marine mount
- UV and salt-water resistant
- Robust and weather resistant with IP68 rating

#### **Application Areas**

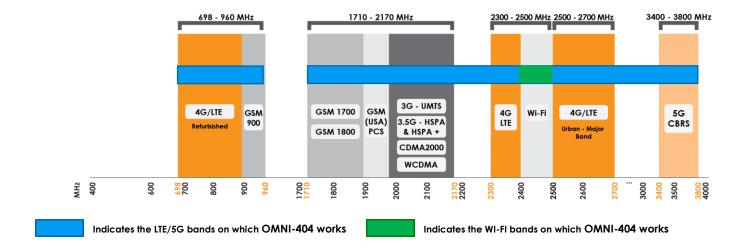
- Marine applications / Yachts / Boats / Ferries
- **Enhanced LTE Reception**
- IoT and M2M
- Poor data signal reception
- Improve data transmission connection reliability & stability





### Frequency bands

The OMNI-404 is a marine antenna that works from | 698-960 MHz | 1710-2700 MHz | 3400-3800 MHz



#### **Antenna Overview**

	() LIE
Ports	1
SISO / MIMO	SISO
Frequency Bands	698 – 3800 MHz
Peak Gain	2 dBi
Coax Cable Type	N/A
Coax Cable Length	N/A
Connector Type	N-Type (F)

<sup>\*</sup>The connector is factory mounted to the antenna



**Electrical Specifications** 

**Frequency bands:**698-960 MHz
1710-2700 MHz

3400-3800 MHz

-4 dBi @ 698-960 MHz 2 dBi @ 1710-2700 MHz

1.5 dBi @ 3400-3800 MHz

**VSWR:** ≤ 2.5:1

Feed power handling: 10 W

**Input impedance:** 50 Ohm (nominal)

**Polarisation:** Linear Vertical

**DC short:** Path to Ground

**Product Box Contents** 

Antenna: A-OMNI-0404

Mounting bracket: 1" (14 TPI) Marine Adapter

(BRKT-40)

**Ordering Information** 

Commercial name: OMNI-404

Order product code: A-OMNI-0404-V1-01

**EAN number:** 6009710920923

**Mechanical Specifications** 

**Product dimensions:** 252 mm x Ø75 mm (Incl. BRKT-40)

**Packaged dimensions:** 288 mm x 97 mm x 97 mm

Weight: 0.35 Kg

Packaged weight: 0.50 Kg

**Radome material:** UV Stable Marine ASA

Radome colour: Brilliant White

Pantone P 179-1 C

Up to 98%

5% to 95% - non-condensing

Mounting Type: Standard 1" -14 TPI marine mount

**Environmental Specifications, Certification & Approvals** 

Wind Survival: <190 km/h

Temperature Range (Operating): -40°C to +80°C

Environmental Conditions: Outdoor/Indoor

Water ingress protection ratio/standard: IP 68

Salt Spray: MIL-STD 810F/ASTM B117

**Storage Temperature:** -40°C to +80°C

Enclosure Flammability Rating: UL 94-HB

Impact resistance: IK 10

**Product Safety &** Complies with CE and RoHS Standards

Environmental:

Operating Relative Humidity:

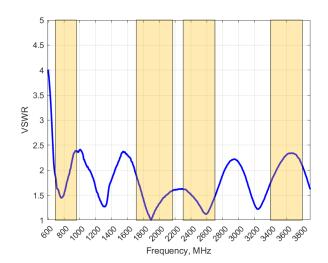
**Storage Humidity:** 





#### **Antenna Performance Plots**

#### VSWR

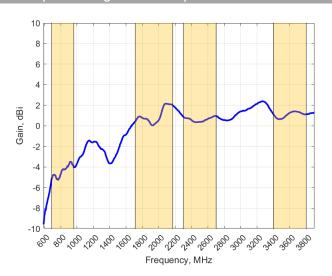


#### Voltage Standing Wave Ratio (VSWR)\*

VSWR is a measure of how efficiently radio-frequency power is transmitted from a power source, through a transmission line, into a load. In an ideal system, 100% of the energy is transmitted which corresponds to a VSWR of 1:1

The OMNI-404 delivers superior performance across all bands with a VSWR of <2.5:1

# GAIN: (excluding cable loss



#### Gain\* in dBi

2 dBi is the peak gain across all bands from 690 - 3800 MHz

 Gain @ 698-960MHz
 -4 dBi

 Gain @ 1710-2700MHz
 2 dBi

 Gain @ 3400-3800MHz
 1.5 dBi

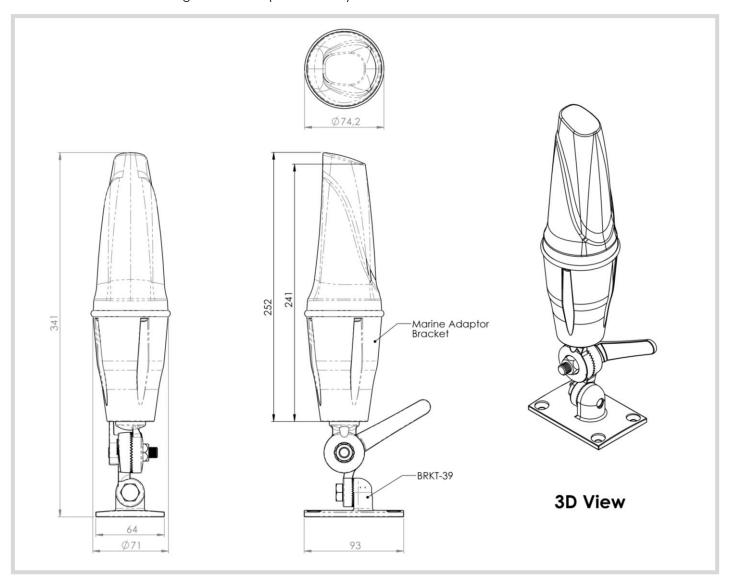
\*Antenna gain measured with polarisation aligned standard antenna

<sup>\*</sup>Antenna VSWR measured with 2m low loss cable



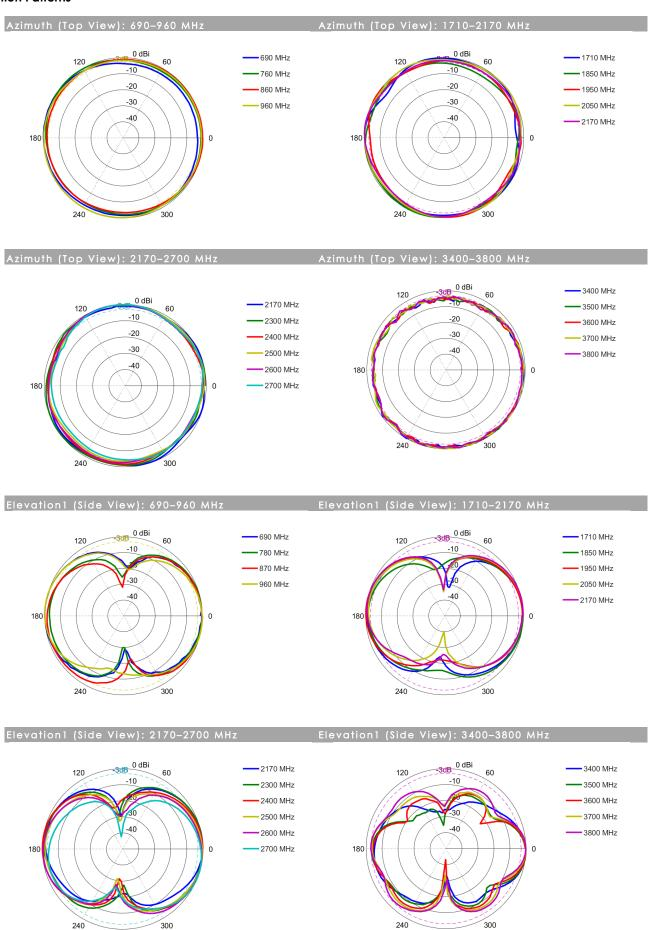
# **Technical Drawings**

With Standard Marine Mounting and BRKT-39 (not included)



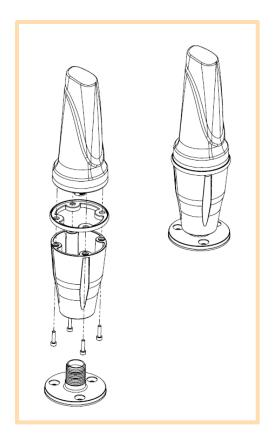


#### **Radiation Patterns**





# **Mounting Options**



#### **Marine Bracket Mount**

1" -14 TPI female adapter – included

Mounts to standard marine brackets:

- BRKT-37: Flat Mount Optional
- BRKT-38: Ratchet Mount Optional
- BRKT-39: Rail Mount Optional

See Optional Accessories below

Also available: BRKT-41 with 1.25" – 11 TPI female adapter (Optional)

#### **Optional Accessories**



#### BRKT-37

Marine flat mount antenna bracket 1"-14TPI 316 Stainless Steel



#### BRKT-38

Marine ratchet rail mount antenna bracket 1"-14TPI 316 Stainless Steel



### BRKT-39

Heavy duty marine mount antenna bracket 1"-14TPI 316 Stainless Steel

See accessories technical specifications on <a href="https://www.poynting.tech">www.poynting.tech</a>

# **Contact Poynting**

Poynting Antennas (Pty) Ltd - Head Office Unit 4, N1 Industrial Park Landmarks Avenue, Samrand, 0157 South Africa

**Phone:** +27 (0) 12 657 0050 **E-mail:** sales@poynting.co.za

**Poynting Europe** 

Regus Business Center Neue Messe Riem Kronstadter Straße 4 81677 München Germany

**Phone:** +49 89 208026538

**E-mail:** sales-europe@poynting.tech